#### SOCIAL SERVICES DEPARTMENT

(Public Assistance/Child & Adult Services, General Relief, Senior Services, Public Guardian, Employment and Training, WRAP Program, County Children's Trust Fund) 868, 870, 874, 869, 875, 868, 880

#### **DEPARTMENT MISSION STATEMENT**

The mission of the Department of Social Services is to help our community be safe, supported, and self-sufficient.

#### **DEPARTMENTAL (or Division) OVERVIEW**

Governed primarily by Federal and State mandates, the Department of Social Services provides services and programs critical to delivering a countywide system of health, security, and safety for vulnerable County residents. Operation of Social Services programs is funded by a combination of federal and state revenues, Social Services realignment, miscellaneous revenues, and a statutorily required County General Fund contribution. The Department provides services under three main service areas: Health (Health Coverage and Food Assistance); Security (Financial Assistance and Workforce Services); and Safety (Child Welfare Services, Adult Protective Services, In-Home Supportive Services). In addition, the department manages the Mono County Senior Services Program, serves as the Probate Conservator, and operates county-wide emergency shelters. Department offices are in Mammoth Lakes, Bridgeport, and Walker. The Department also operates the Antelope Valley Senior Center in Walker.

#### **CHALLENGES, ISSUES and OPPORTUNITIES**

California's safety net system is almost entirely delivered by counties. The 1991 and 2011 realigned human services programs are shared state and county programs. While the 1991 and 2011 realignment revenues for the 2020-21 fiscal year have been significantly higher than anticipated, both are projected to decline to some degree in 2021-22. Mono County has carry-over social services realignment from previous fiscal years which will help absorb any future year declines in revenues and will allow the county to continue to operate safety net programs most needed during the statewide public health emergency and recovery phase.

#### **CORE SERVICES AND PROGRAMS**

## Public Assistance & Health Insurance / Child Welfare & Adult Protective Services / Administration & Support

- Public Assistance activities includes our programs for food aid (CalFresh) and cash aid (CalWORKs). Medi-Cal Eligibility includes our activities to provide affordable health coverage (Medi-Cal, Covered California, and County Medical Services Program). The General Relief/ Assistance fund provides short-term, monetary support for indigent adults.
- Protective Services for Children, Adults, and the Disabled includes our programs to investigate and respond to allegations of abuse or neglect of children (Child Welfare Services) and seniors or dependent adults (Adult Protective Services), our In-Home Supportive Services (IHSS) program for seniors or disabled adults who need help to stay safely in their home. The Wraparound Program is a way of partnering with families with complex needs who are involved with the Child Welfare and Probation systems by providing intensive services, intended as a preventative measure, and as an alternative to institutional care, by bringing needed services and supports to the child and family.
- Administration and Support services provide the infrastructure needed to operate the direct service areas of the Department. This includes policy direction, financial planning and accounting, staff development, disaster response, and special projects.

**Senior Services** The Senior Services Program provides a variety of services: Home Delivered Meals are available to home-bound or isolated individuals, including weekly delivery of meals, nutrition education and counseling to seniors. Transportation services include the provision of bus passes to seniors to provide access to community resources. Those needing assistance with transportation because of physical or cognitive difficulties can receive assisted transportation services, including accessing local medical and other support services. The Antelope Valley Senior Center is typically open five days a week and provides congregate meals, senior activities, and a wide range of information and services.

**Public Guardian** The Public Guardian function is carried out via Probate Conservatorships, which assists individuals who are substantially unable to provide for their own basic needs, (food, clothing, and shelter). This type of conservatorship is often used for older adults with severe limitations and for younger people who have serious cognitive impairments. While the Department is not formally designated an Office of the Public Guardian, it serves in this capacity on behalf of the County and complies with the certification and continuing education requirements that are established by the California State Association of Public Administrators, Public Guardians, and Public Conservators as defined under Probate Code Section 2923.

**Workforce Services** The Social Services Employment and Training Programs include: Welfare to Work, Workforce Innovation and Opportunity Act, and Employment Centers in Mammoth and Walker. The department helps individuals achieve self-sufficiency through workforce related efforts including career counseling, setting educational goals, interviewing techniques, resume/master application development, and job search and job placement assistance with local employers.

**County Children's Trust Fund** The Mono County Child Abuse Prevention Council (CAPC) oversees the County Children's Trust Fund for the prevention of child abuse. Funds from this source, and others, are used to fund the annual coordination of the CAPC and child abuse prevention activities.

#### **DEPARTMENTAL (or Division) ACTION PLAN FOR 2021-2022**

Even as the State of California plans to fully reopen the economy by lifting most COVID-19 restrictions by mid-June, many of the families we serve will not be back to business as usual for some time. The demand for social services for those who have had the economic rug pulled out from under them will continue into the recovery phase. In addition, we may be facing a backlog of child welfare cases that will come to light as children return to schools.

Seniors who have been especially isolated due to COVID-19 will continue to need additional support. The re-opening of the Antelope Valley Senior Center and the reinstatement of in-person services across the county will be a welcome return to much needed and consistent supportive services and socialization.

The Department is working with county and community partners to implement new federal and state initiatives, including the Family First Prevention Services Act and the Family Urgent Response System, to ensure we meet the goal of enhanced services to children and families, including a greater emphasis on prevention.

As climate change continues to increase the severity of fire seasons, we are pre-planning with state and local disaster services partners to meet the increased demand for mass care and sheltering. In adjusting to the new reality of year-round fire, our goal is to be prepared for and expect a large destructive fire at any point.

Finally, for many of our county's hardest-hit families, the economic toll of the coronavirus will persist as they struggle to put their lives back together. For this reason, the Social Services Department will continue working to help vulnerable residents and to respond to these challenges with compassion and professionalism.

#### **Social Services**

#### Core Services

		Mandat	ted?
		Child Protective Services (CPS) - emergency response, investigation	у
1	Child Welfare Services	Resource Family Approval; Family Reunification; Adoptions Case Management; WRAPAround Program for at-risk children/families Child Abuse Prevention program administration (CAPIT; CBCAP; PSSF); County Children's Trust Fund	у
1			у
			Y

		Social Worker Assessments and Reassessments	у
3	In-Home Supportive	Quality Assurance	у
3	Services (IHSS)	Quality Assurance Case Management, Information and Payrolling System (CMIPS)	у
		Non-profit consortium/Provider relations	Y

		Medi-Cal Eligibility & Enrollment	Y
5	Health Coverage	Covered California Enrollment	Y
5	Health Coverage	County Medical Services Program	Y
		Effective transition to CalSAWS system	Y

		CalFresh Eligibility & Enrollment	Y
7	Food Assistance	CalFresh Pandemic programming and enhancements	Y
,	FUUU Assistance	CalFresh Expansion to SSI	Y
		Fraud monitoring	Y

		Antelope Valley Senior Center operations; Tri-Valley operations	N
9	Senior Services	Nutrition Programs (congregate and home- delivered meals)	N
9	Senior Services	Assisted Transportation services Senior activities; Information & Assistance; COVID-19 support	N
			N

		Mandat	ed?
2 Adult Services		Adult Protective Services (APS) - emergency response, investigation	у
	Adult Convisos	Information and Referral, Case Management	у
	Adult Services	Probate Conservator Referrals & Case Management Cross report allegations & coordination	у
			Y
		Conservatorship referrals and investigations	N

Conservatorships       Estate administration services; Representative Payee       N         Training and Certification by California PA PG PC Association       N	4		Inventory & Appraisal; Placement; On-going Case Management	Ν	
	4	Conservatorships	,	Ν	
			<b>5</b> ,	N	

6		CalWorks Eligibility & Case Management	у
	Financial Assistance &	General Assistance/General Relief	у
	Case Management	Emergency Assistance	
		Homelessness Prevention Programs: HDA and Homeless Assistance; CoC	N

		Welfare to Work	Y
8	Mouliforce Convises	Workforce Innovation and Opportunity Act (WIOA) Program: On-the-Job-Training	N
	Workforce Services	(WIOA) Program: On-the-Job-Training Employer & Employee Employment Services	Y
		Expanded Subsidized Employment	N

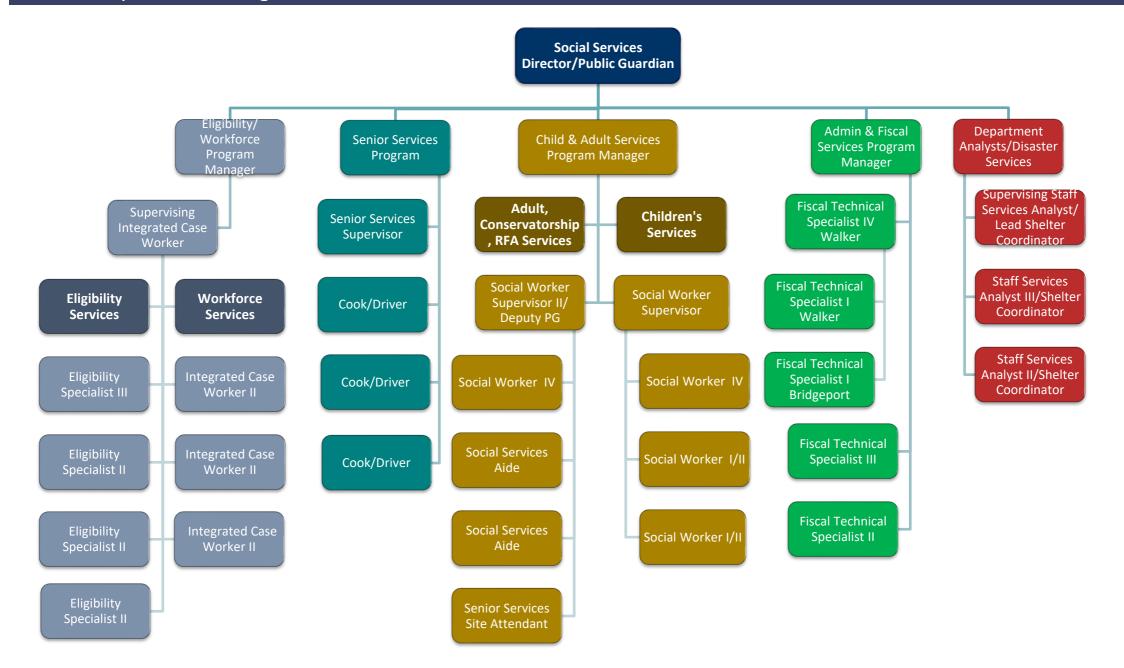
1 0		Countywide Emergency Shelter Operations & Disaster Response Red Cross Coordination; Disaster Action	Y
	Disaster Services	Red Cross Coordination; Disaster Action Team (DAT); Recovery Services	Y
		Recruitment, training & implementation - residents & staff	Y
		Inter-agency coordination & planning	Y

		Policy direction; leadership activities in County Welfare Director's Assoc.	Y	
11	Administration and	Financial planning and accounting	Y	
	Support	Staff Development; new staff orientation and on-boarding	Y	
		Special projects and initiatives	Y	



# **SOCIAL SERVICES**

**Departmental Organizational Chart** 



Child & Adult Services

**Administrative Services** 

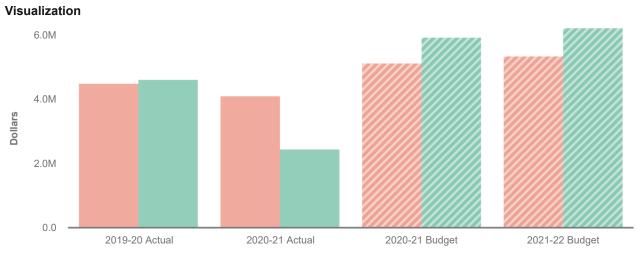
**Disaster Services** 

DIVISIONS

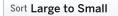
Eligibility

**Senior Services** 

SOCIAL SERVICES 110-51-868



-



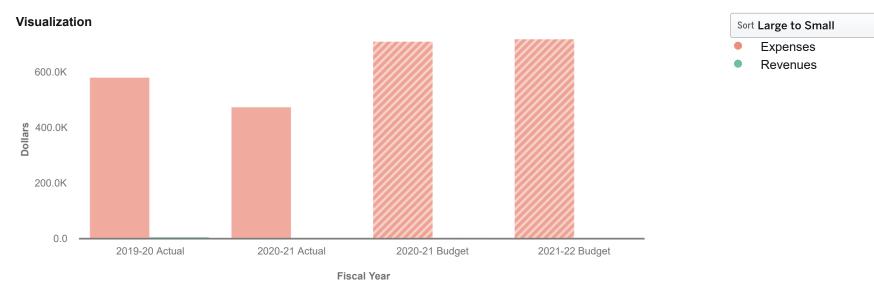
- Revenues
- Expenses

Fiscal Year

Collapse All	2019-20 Actual	2020-21 Actual	2020-21 Budget	2021-22 Budget
	\$ 4,643,565	\$ 2,468,284	\$ 5,941,995	\$ 6,220,887
▶ Transfers In	1,679,909	2,445,975	5,869,995	6,162,887
Intergovernmental	2,943,356	21,308	54,000	53,000
▶ Interest & Rents	19,253	1,001	18,000	5,000
Miscellaneous Revenues	1,046	0	0	0
▼ Expenses	4,520,410	4,125,390	5,147,875	5,363,604
Salaries & Benefits	2,883,193	2,652,597	3,163,969	3,328,393
Services and Supplies	1,336,645	1,463,897	1,856,706	1,918,011
▶ Capital Outlay	217,621	0	0	0
Support of Other	45,929	8,897	67,200	67,200
<ul> <li>Transfers Out</li> </ul>	37,023	0	60,000	50,000
Revenues Less Expenses	\$ 123,154	\$ -1,657,107	\$ 794,120	\$ 857,283

Data filtered by Types, SOCIAL SERVICES, PUBLIC ASSISTANCE-ADMIN, SOCIAL SERVICES DEPARTMENT, No Project and exported on June 2, 2021. Created with OpenGov

2. Aid Programs 110-52-870



5

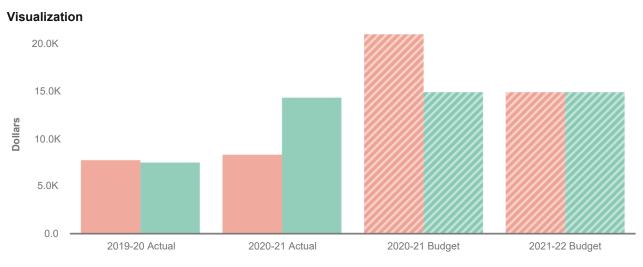
¢

.

Collapse All	2019-20 Actual	2020-21 Actual	2020-21 Budget	2021-22 Budget
▼ Revenues	\$ 7,625	\$ 1,768	\$ 6,000	\$ 0
Charges for Services	7,625	1,768	0	0
Miscellaneous Revenues	0	0	6,000	0
	582,095	476,356	710,856	717,148
Support of Other	582,095	476,356	710,856	717,148
Revenues Less Expenses	\$ -574,469	\$ -474,588	\$ -704,856	\$ -717,148

Data filtered by Types, SOCIAL SERVICES, PUBLIC ASSISTANCE-AID PRGMS, AID PROGRAMS, No Project and exported on June 2, 2021. Created with OpenGov

3. General Relief 110-53-874





5

¢

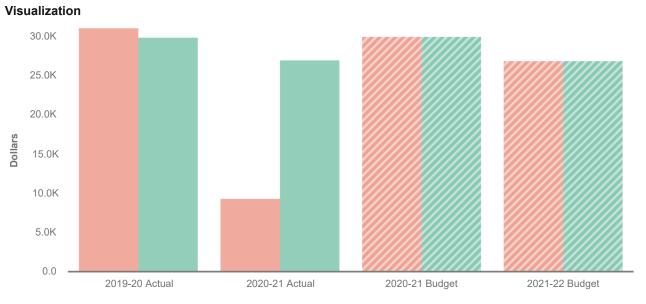
*}*~

Fiscal Year

Collapse All	2019-20 Actual	2020-21 Actual	2020-21 Budget	2021-22 Budget
▼ Revenues	\$ 7,589	\$ 14,405	\$ 15,000	\$ 15,000
Transfers In	6,039	8,100	15,000	15,000
Miscellaneous Revenues	0	6,000	0	0
Charges for Services	1,550	305	0	0
	7,817	8,384	21,000	15,000
Support of Other	7,817	8,384	21,000	15,000
Revenues Less Expenses	\$ -228	\$ 6,021	\$ -6,000	\$ O

Data filtered by Types, SOCIAL SERVICES, PUBLIC ASSISTANCE-GEN RELIEF, AID TO INDIGENTS, No Project and exported on June 2, 2021. Created with OpenGov

4. CCTF - County Children's Trust Fund 114-56-868



	ź	¢	ılı
--	---	---	-----

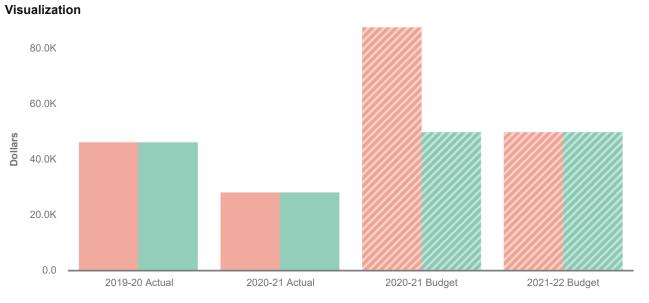


**Fiscal Year** 

Expand All	2019-20 Actual	2020-21 Actual	2020-21 Budget	2021-22 Budget
	\$ 29,889	\$ 26,975	\$ 30,000	\$ 26,925
► Intergovernmental	29,147	26,092	29,147	26,092
Charges for Services	677	837	818	798
► Interest & Rents	65	46	35	35
▽ Expenses	31,000	9,393	30,000	26,925
<ul> <li>Services and Supplies</li> </ul>	31,000	9,393	30,000	26,925
Revenues Less Expenses	\$ -1,111	\$ 17,582	\$ 0	\$ 0

Data filtered by Types, DSS-BIRTH CERT CHILDREN'S TRUST FUND, PUBLIC ASSISTANCE-OTHER ASSIST, SOCIAL SERVICES DEPARTMENT, No Project and exported on June 2, 2021. Created with OpenGov

5. WRAP - Foster Care 112-54-868





-

Sort Large to Small
Expenses

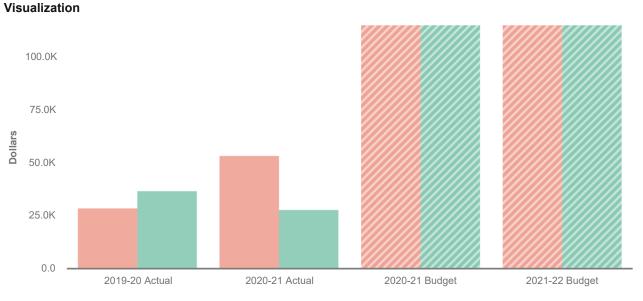
Revenues

Fiscal Year

Collapse All	2019-20 Actual	2020-21 Actual	2020-21 Budget	2021-22 Budget
▼ Revenues	\$ 46,473	\$ 28,313	\$ 50,000	\$ 50,000
▶ Transfers In	46,473	28,313	50,000	50,000
	46,473	28,313	87,529	50,000
Transfers Out	46,473	28,313	50,000	50,000
Services and Supplies	0	0	37,529	0
Revenues Less Expenses	\$ 0	\$ 0	\$ -37,529	\$ O

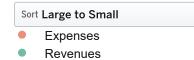
Data filtered by Types, DSS-WARAPAROUND (FOSTER CARE), PUBLIC ASSISTANCE-COURT WARDS, SOCIAL SERVICES DEPARTMENT, No Project and exported on June 2, 2021. Created with OpenGov

6. Workforce Investment Act 111-56-869





-

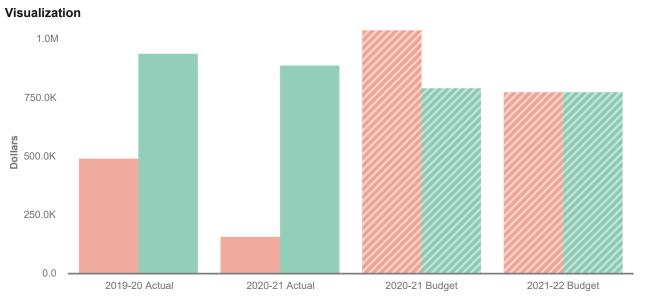


**Fiscal Year** 

Collapse All	2019-20 Actual	2020-21 Actual	2020-21 Budget	2021-22 Budget
▼ Revenues	\$ 36,959	\$ 28,135	\$ 114,966	\$ 114,966
► Intergovernmental	36,959	28,135	114,966	114,966
▼ Expenses	28,878	53,646	114,966	114,966
<ul> <li>Services and Supplies</li> </ul>	22,385	22,477	97,966	84,966
Salaries & Benefits	6,493	31,169	17,000	30,000
Revenues Less Expenses	\$ 8,081	\$ -25,511	\$ 0	\$ 0

Data filtered by Types, EMPLOYERS TRAINING RESOURCE, PUBLIC ASSISTANCE-OTHER ASSIST, WORKFORCE INVESTMENT ACT (WIA), No Project and exported on June 2, 2021. Created with OpenGov

7. DSS 1991 Realignment 117-51-868



	ź	¢	ılı
--	---	---	-----

.

Sort Large to Small

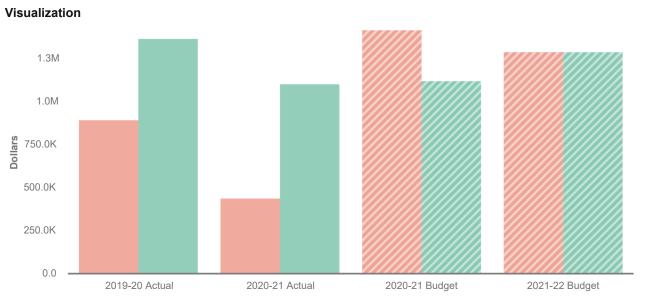
- Revenues
- Expenses

Fiscal Year

Collapse All	2019-20 Actual	2020-21 Actual	2020-21 Budget	2021-22 Budget
▼ Revenues	\$ 938,573	\$ 888,652	\$ 791,081	\$ 775,184
▶ Intergovernmental	906,309	869,513	768,198	748,974
▶ Interest & Rents	32,265	19,139	22,883	26,210
▼ Expenses	493,775	159,235	1,035,051	775,184
► Transfers Out	493,775	159,235	1,035,051	775,184
Revenues Less Expenses	\$ 444,799	\$ 729,417	\$ -243,970	\$ O

Data filtered by Types, DSS 1991 Realignment, PUBLIC ASSISTANCE-ADMIN, SOCIAL SERVICES DEPARTMENT, No Project and exported on June 2, 2021. Created with OpenGov

8. DSS 2011 Realignment 118-51-868





-

Sort Large to Small

- Revenues
- Expenses

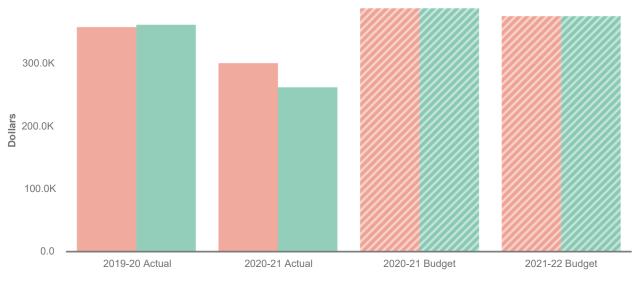
Fiscal Year

Collapse All	2019-20 Actual	2020-21 Actual	2020-21 Budget	2021-22 Budget
▽ Revenues	\$ 1,368,945	\$ 1,106,749	\$ 1,125,280	\$ 1,289,348
Intergovernmental	1,323,026	1,082,136	1,091,163	1,255,258
Interest & Rents	45,919	24,613	34,117	34,090
▼ Expenses	896,551	441,373	1,414,069	1,289,348
Transfers Out	896,551	441,373	1,414,069	1,289,348
Revenues Less Expenses	\$ 472,394	\$ 665,376	\$ -288,789	\$ 0

Data filtered by Types, DSS 2011 Realignment, PUBLIC ASSISTANCE-ADMIN, SOCIAL SERVICES DEPARTMENT, No Project and exported on June 2, 2021. Created with OpenGov

9. Senior Program 110-56-875

#### Visualization





-

Sort Large to Small

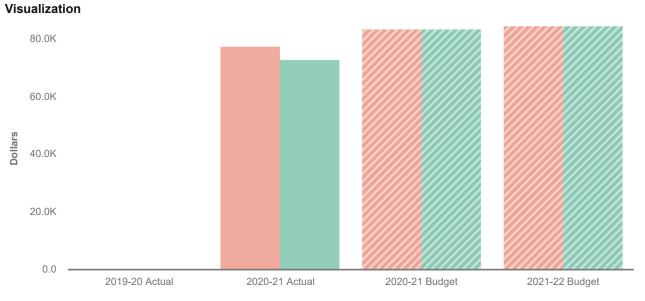
- Expenses
- Revenues

**Fiscal Year** 

Collapse All	2019-20 Actual	2020-21 Actual	2020-21 Budget	2021-22 Budget
▼ Revenues	\$ 363,368	\$ 263,711	\$ 387,864	\$ 376,545
Charges for Services	158,838	159,267	268,420	179,949
▶ Transfers In	174,024	89,444	89,444	166,596
Intergovernmental	30,000	15,000	30,000	30,000
<ul> <li>Miscellaneous Revenues</li> </ul>	506	0	0	0
	358,556	302,387	387,864	376,545
<ul> <li>Salaries &amp; Benefits</li> </ul>	221,970	210,461	242,630	244,055
<ul> <li>Services and Supplies</li> </ul>	136,586	91,925	145,234	132,490
Revenues Less Expenses	\$ 4,812	\$ -38,676	\$ O	\$ O

Data filtered by Types, SOCIAL SERVICES, PUBLIC ASSISTANCE-OTHER ASSIST, SENIOR SERVICES - ESAAA, No Project and exported on June 2, 2021. Created with OpenGov

10. Public Guardian 110-56-880



Sort Large to Small
Expenses

5

¢

-

• Revenues

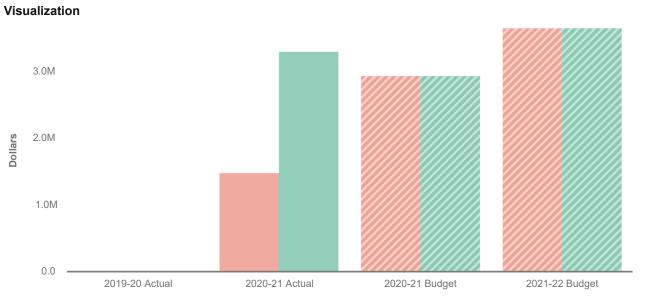
 $\sim$ 

**Fiscal Year** 

Collapse All	2019-20 Actual	2020-21 Actual	2020-21 Budget	2021-22 Budget
✓ Revenues	\$ O	\$ 73,000	\$ 83,443	\$ 84,246
Transfers In	0	73,000	83,443	84,246
▼ Expenses	0	77,528	83,444	84,246
Salaries & Benefits	0	69,265	67,075	70,000
Services and Supplies	0	8,263	16,369	14,246
Revenues Less Expenses	\$ O	\$ -4,528	\$ -1	\$ 0

Data filtered by Types, SOCIAL SERVICES, PUBLIC ASSISTANCE-OTHER ASSIST, Public Guardian, No Project and exported on June 2, 2021. Created with OpenGov

11. State/Fed Public Administration Advances 115-51-868





-

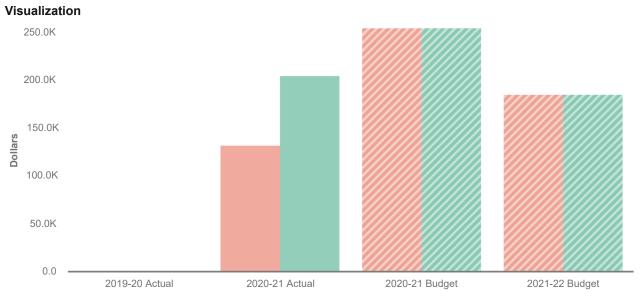


**Fiscal Year** 

Collapse All	2019-20 Actual	2020-21 Actual	2020-21 Budget	2021-22 Budget
▼ Revenues	\$ O	\$ 3,305,480	\$ 2,940,568	\$ 3,647,366
▶ Intergovernmental	0	3,300,071	2,940,568	3,642,122
▶ Interest & Rents	0	5,409	0	5,244
▼ Expenses	0	1,490,332	2,940,568	3,647,366
► Transfers Out	0	1,490,332	2,940,568	3,647,366
Revenues Less Expenses	\$ 0	\$ 1,815,148	\$ O	\$ 0

Data filtered by Types, DSS Admin Advances, PUBLIC ASSISTANCE-ADMIN, SOCIAL SERVICES DEPARTMENT, No Project and exported on June 2, 2021. Created with OpenGov

12. State/Fed Public Program Advances 116-51-868





Expenses

Fiscal Year

Collapse All	2019-20 Actual	2020-21 Actual	2020-21 Budget	2021-22 Budget
▼ Revenues	\$ O	\$ 204,399	\$ 253,750	\$ 185,235
► Intergovernmental	0	204,119	253,750	185,000
Interest & Rents	0	280	0	235
▼ Expenses	0	131,791	253,750	185,235
► Transfers Out	0	131,791	253,750	185,235
Revenues Less Expenses	\$ O	\$ 72,608	\$ 0	\$ 0

Data filtered by Types, DSS Assistance Advances, PUBLIC ASSISTANCE-ADMIN, SOCIAL SERVICES DEPARTMENT, No Project and exported on June 2, 2021. Created with OpenGov