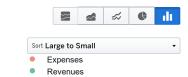
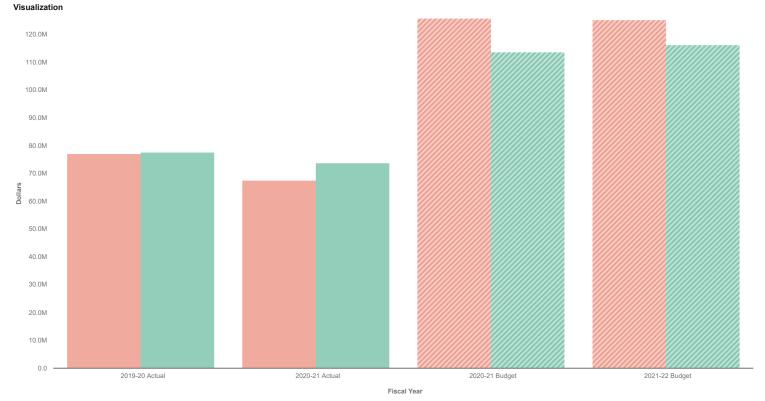
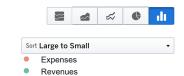
Budget Summary - All Funds and Accounts

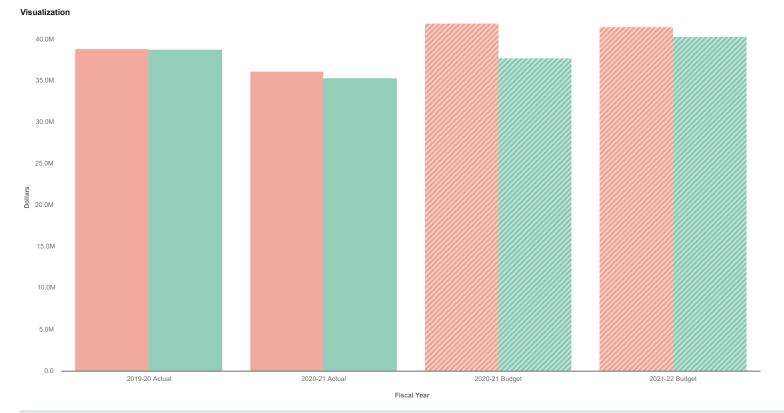




Collapse All	2019-20 Actual	2020-21 Actual	2020-21 Budget	2021-22 Budget
▼ Revenues	\$ 77,469,453	\$ 73,620,009	\$ 113,530,533	\$ 116,055,940
▶ Intergovernmental	24,002,273	24,178,454	56,291,695	57,793,727
▶ Taxes	27,594,829	25,494,698	25,690,173	27,969,697
▶ Charges for Services	11,001,906	10,364,624	11,350,481	11,330,693
▶ Transfers In	7,796,363	6,916,807	13,007,188	11,649,606
▶ Miscellaneous Revenues	2,526,491	4,228,572	4,697,317	4,713,366
▶ Interest & Rents	2,235,054	702,353	538,645	526,590
▶ Licenses, Permits & Franchises	767,686	737,723	706,634	724,561
▶ Fines, Forfeitures & Penalties	765,094	434,571	726,150	787,700
▶ Other Financing Sources	779,758	562,207	522,250	560,000
▼ Expenses	76,916,567	67,508,086	125,373,517	124,932,764
▶ Salaries & Benefits	37,900,441	36,693,735	41,655,709	44,137,890
▶ Capital Outlay	21,804,203	2,104,225	38,883,716	38,369,661
▶ Services and Supplies	21,970,160	18,619,076	27,521,239	26,735,948
▶ Transfers Out	8,292,814	7,440,807	13,416,923	12,163,478
▶ Debt Service	960,840	1,753,348	1,753,356	1,765,160
▶ Support of Other	1,248,426	896,895	1,816,524	1,655,627
► Contingency	0	0	326,050	105,000
▶ Other Expenses	-472,339	0	0	0
► Depreciation	-14,787,977	0	0	0
Revenues Less Expenses	\$ 552,886	\$ 6,111,923	\$ -11,842,984	\$ -8,876,824

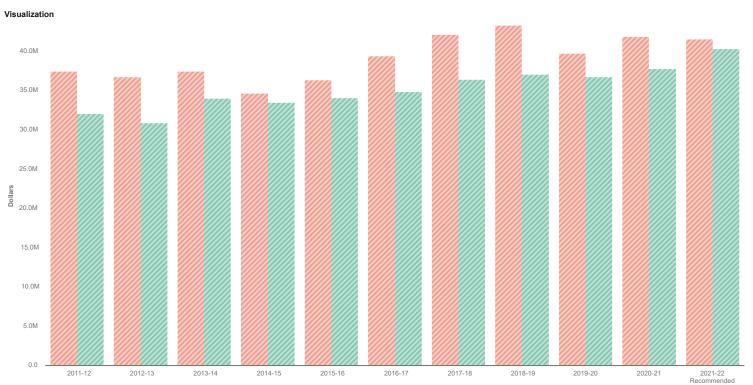
Budget Summary - General Fund





Collapse All	2019-20 Actual	2020-21 Actual	2020-21 Budget	2021-22 Budget
▼ Revenues	\$ 38,773,675	\$ 35,310,805	\$ 37,711,076	\$ 40,280,282
► Taxes	27,063,296	24,997,204	25,253,961	27,399,490
▶ Charges for Services	5,036,630	4,700,431	5,727,433	5,980,915
▶ Intergovernmental	4,473,109	4,205,123	4,561,099	4,604,883
▶ Transfers In	821,217	423,505	852,940	932,961
▶ Fines, Forfeitures & Penalties	696,597	384,274	683,150	744,700
▶ Licenses, Permits & Franchises	324,938	330,290	316,400	320,400
▶ Interest & Rents	295,903	249,073	292,431	284,633
▶ Miscellaneous Revenues	61,984	19,452	23,662	12,300
▶ Other Financing Sources	0	1,454	0	0
▼ Expenses	38,816,069	36,139,487	41,837,438	41,480,282
▶ Salaries & Benefits	25,468,227	24,406,253	27,100,589	28,558,581
▶ Services and Supplies	9,401,837	7,940,219	10,544,236	10,025,156
▶ Transfers Out	3,305,424	3,399,188	3,399,951	2,049,066
▶ Support of Other	476,633	387,416	471,612	732,479
► Contingency	0	0	321,050	100,000
▶ Debt Service	161,693	0	0	0
▶ Capital Outlay	2,256	6,410	0	15,000
Revenues Less Expenses	\$ -42,395	\$ -828,682	\$ -4,126,362	\$ -1,200,000

Trend - Amended Budget Surplus (Deficits) - General Fund



	2	₫	≈	•	di
Sort	Large to S	Small			•
•	Expense	es			
•	Revenue	es			

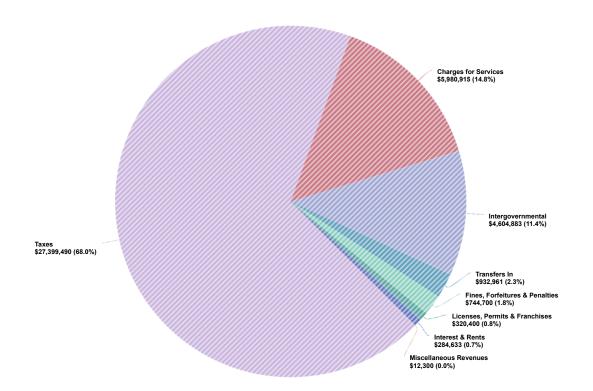
Fiscal Year

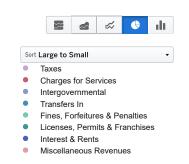
Expand All	2011-12	2012-13	2013-14	2014-15	2015-16	2016-17	2017-18	2018-19	2019-20	2020-21	2021-22 Recommended
▶ Revenues	\$ 32,052,645	\$ 30,849,418	\$ 33,982,760	\$ 33,450,660	\$ 34,051,277	\$ 34,788,846	\$ 36,351,782	\$ 37,040,722	\$ 36,686,470	\$ 37,711,076	\$ 40,280,282
► Expenses	37,442,890	36,714,505	37,434,022	34,624,140	36,318,882	39,356,346	42,119,146	43,194,665	39,682,732	41,837,438	41,480,282
Revenues Less Expenses	\$ -5,390,245	\$ -5,865,087	\$ -3,451,262	\$ -1,173,480	\$ -2,267,605	\$ -4,567,500	\$ -5,767,364	\$ -6,153,943	\$ -2,996,262	\$ -4,126,362	\$ -1,200,000

Data filtered by Types, GENERAL FUND, No Project and exported on June 4, 2021. Created with OpenGov

General Fund - Estimated Revenues by Type

Visualization



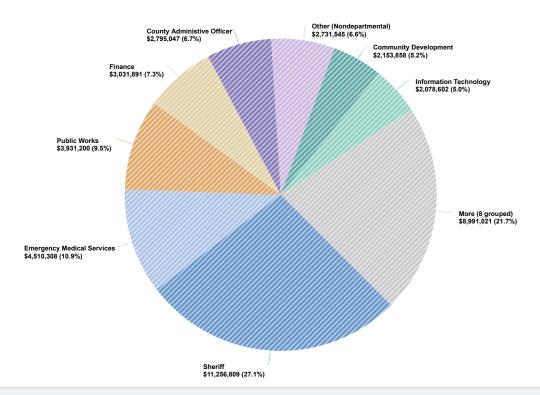


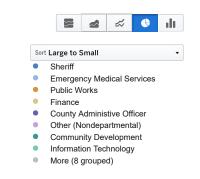
Expand All	2021-22 Budget
▶ Taxes	\$ 27,399,490
➤ Charges for Services	5,980,915
▶ Intergovernmental	4,604,883
▶ Transfers In	932,961
➤ Fines, Forfeitures & Penalties	744,700
▶ Licenses, Permits & Franchises	320,400
▶ Interest & Rents	284,633
➤ Miscellaneous Revenues	12,300
Total	\$ 40,280,282

Data filtered by Revenues, GENERAL FUND, No Project and exported on June 4, 2021. Created with OpenGov

General Fund - Recommended Expenditures by Department

Visualization

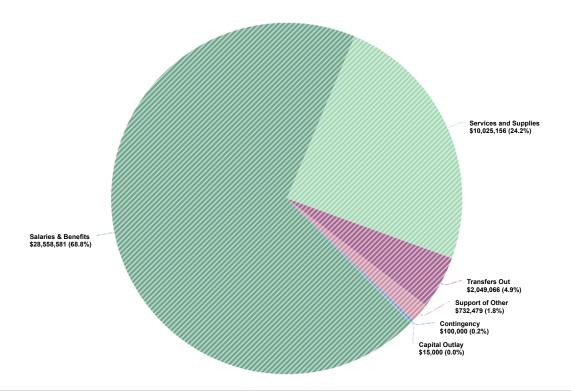


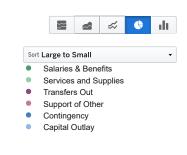


Expand All	2021-22 Budget
▶ Sheriff	\$ 11,256,809
► Emergency Medical Services	4,510,308
▶ Public Works	3,931,200
► Finance	3,031,891
► County Administive Officer	2,795,047
► Other (Nondepartmental)	2,731,545
► Community Development	2,153,858
▶ Information Technology	2,078,602
► District Attorney	2,005,191
▶ Probation	1,847,588
▶ Clerk / Recorder / Elections	1,438,696
► Assessor	1,327,904
▶ County Counsel	1,175,734
► Economic Development	596,134
► Animal Control	499,774
► Contingency	100,000
Total	\$ 41,480,282

General Fund - Recommended Expenditures by Object

Visualization





Expand All	2021-22 Budget
▶ Salaries & Benefits	\$ 28,558,581
▶ Services and Supplies	10,025,156
▶ Transfers Out	2,049,066
▶ Support of Other	732,479
▶ Contingency	100,000
▶ Capital Outlay	15,000
Total	\$ 41,480,282

Data filtered by Expenses, GENERAL FUND, No Project and exported on June 4, 2021. Created with OpenGov